

# **CLEARVIEW FOOD SHIELDS**

## **GENERAL INFORMATION**

Project Name:

## **OPTIONS AND ACCESSORIES**

#### **GLASS OPTIONS**

- □ 3/8" Tempered Glass Overall Max 66"
- □ 1/2" Tempered Glass Centerline Max 72"

#### **INSTALLATION OPTIONS**

- □ Square Glass Clips (Secured to Counter)
- Round Glass Clips (Secured to Counter)
- □ Flush to Counter, Sealed with Silicone
- Custom Clamp (Secured to Counter)


#### LIGHT AND WARMER OPTIONS

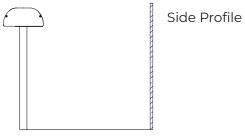
Light and warmer housings can be installed as stand alone units or mounted to the top glass.

- □ Slimline 2580 Light
- □ Stealth 790 Warmer
- □ Stealth 705 Light & Warmer Combo Unit
- □ Stealth 500 Heat/Light/Heat Combo Unit

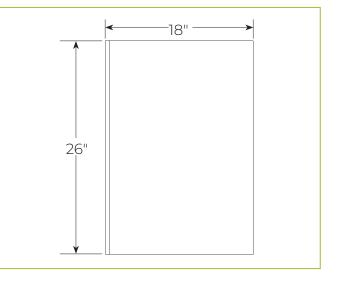
### **INSTALLATION METHODS**

Light & Warmer Stand Alone Configuration





**CV100-2 Bonded Glass. Full Service** 





Approval Drawings Required Specifications subject to change without notice.